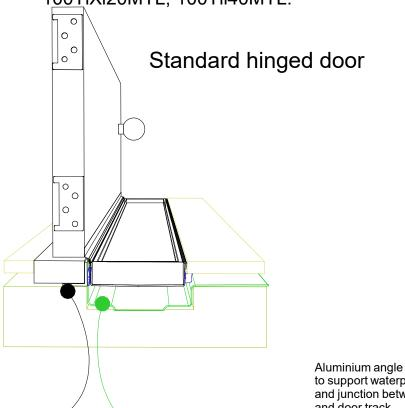
100Tii Threshold installation suggestion

For 100Tii20CO, 100Tii20MTL, 100Tii30MTL, 100TiiCo30, 100TiXi20MTL, 100Tii40MTL.

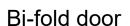




Top hung slider

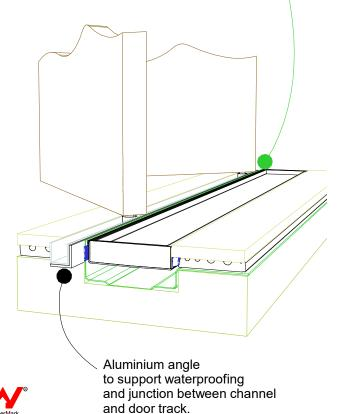
to support waterproofing and junction between channel and door track.





Aluminium angle to support waterproofing and junction between channel

and door sil



For all types of threshold installation ensure both sides of the channel are sealed before laying tile.

NOTE, ensure weather stip is used on the appropriate side of the door to ensure drafts and moisture are minimised.

NOTE, ALWAYS ensure the waterproofing is completed before laying the Stormtech.





